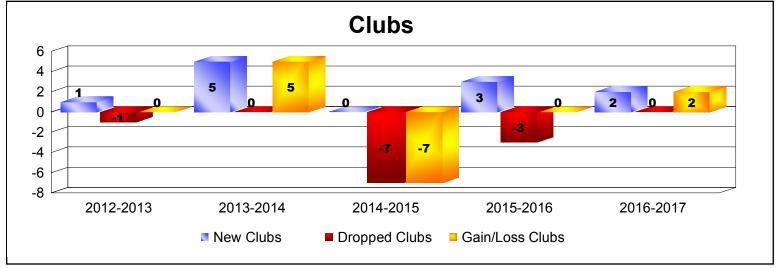
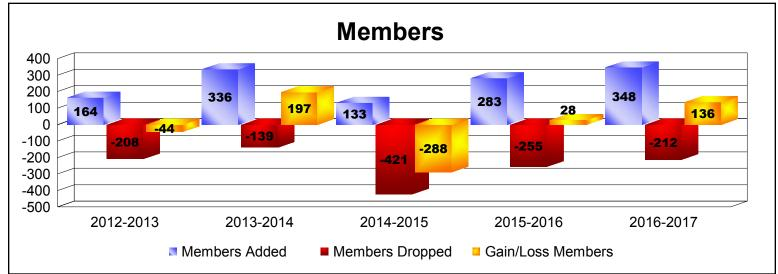
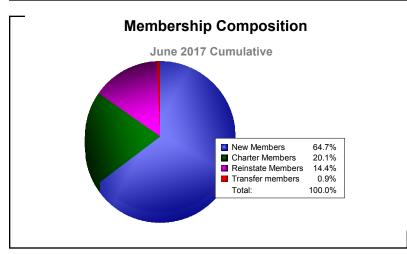
District LA 3

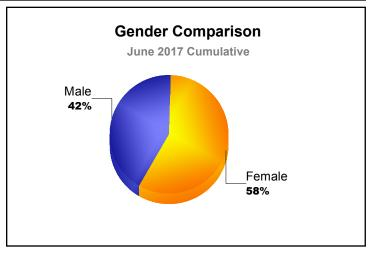
As of June 2017 Cumulative

Year	New Clubs	Dropped Clubs	Gain/ Loss Clubs	New Members	Charter Members	Reinstate Members	Transfer Members	Total Member Added	Total Members Dropped	Gain/ Loss Members
2012-2013	1	-1	0	125	25	2	12	164	-208	-44
2013-2014	5	0	5	221	111	1	3	336	-139	197
2014-2015	0	-7	-7	115	5	8	5	133	-421	-288
2015-2016	3	-3	0	182	83	13	5	283	-255	28
2016-2017	2	0	2	225	70	50	3	348	-212	136
Average	2	-2	0	174	59	15	6	253	-247	6









MBR0065 Page 1 of 1 7/21/2017 12:49:03PM